

MPS-GEN01 INSTALLATION INSTRUCTIONS



KIT COMPONENTS

• A) Radio housing • B) Radio brackets • C) Phillips screws (12)







Dash Disassembly	2
Kit Preparation	
Kit Assembly	

TOOLS REQUIRED

- Panel removal tool Phillips screwdriver
- 1/8" drill bit

Attention! Let the vehicle sit with the key out of the ignition for a few minutes before removing the factory radio. When testing the aftermarket equipment, ensure that all factory equipment is connected before cycling the key to ignition.

Metra. The World's Best Kits.®

MetraOnline.com

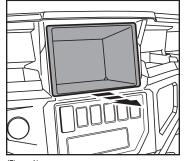
© COPYRIGHT 2020 METRA ELECTRONICS CORPORATION

REV. 2/12/20 INSTMPS-GEN01

DASH DISASSEMBLY

1. Remove the storage pocket from the upper dashboard. (Figure A)

Continue to Kit Preparation

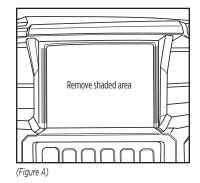


(Figure A)

KIT PREPARATION

1. Enlarge the storage pocket opening to allow room for the aftermarket radio and mounting kit. (Figure A)

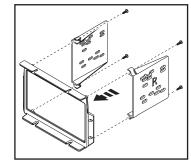
Continue to Kit Assembly



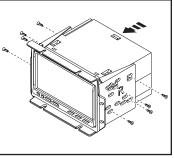


KIT ASSEMBLY

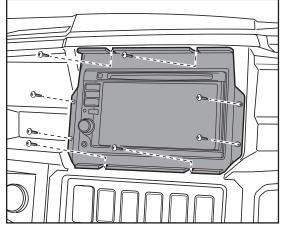
- Secure the radio brackets to the radio housing using (4) Phillips screws provided. (Figure A)
- Slide the radio into the radio housing assembly, then secure using screws supplied with the radio. (Figure B)
- Complete all necessary connections to the radio, then test the radio for proper operation. Use Metra part number 44-UA20 (sold separately) for an antenna.
- Slide the radio assembly into the dash. Pre-drill (8) pilot holes in the dash using a 1/8" drill bit. Using a manual screwdriver, secure the radio assembly to the dash using (8) Phillips screws provided. Do not overtighten! (Figure C)







(Figure B)



(Figure C)







If you are having difficulties with the installation of this product, contact our Tech Support line either by phone at **386-257-1186**, or email at **techsupport@metra-autosound.com**. Before doing so, look over the instruction booklet a second time and ensure that the installation was performed exactly as the instruction booklet is stated. Have the vehicle apart and ready to perform troubleshooting steps before contacting Metra/Axxess Tech Support.



KNOWLEDGE IS POWER

Enhance your installation and tabrication skills by enrolling in the most recognized and respected mobile electronics school in our industry. Log onto www.installerinstitute.com or call 800-354-6782 for more information and take steps toward a better tomorrow.



Metra recommends MECP certified technicians

Metra. The World's Best Kits.®

© COPYRIGHT 2020 METRA ELECTRONICS CORPORATION